

Jacksonville State University Fall 2022 Fact Book

Jacksonville State University

Office of Institutional Research and Effectiveness 700 Pelham Road North 307 Angle Hall Jacksonville, Alabama 36265 http://www.jsu.edu/ire



Table of Contents

General Information

History JSU Presidents Accreditation Statement University Strategic Plan Framework 2022 Fall 2022 Fast Facts	5 5 6 8
Administration University Administration Board of Trustees President's Cabinet University Executive Council	9 11 15 15 15
Admissions In-State Fall Tuition, Room and Board Office of Admissions Applied/Accepted/Enrolled Average ACT Scores of Full-Time, First-Time Freshmen (Fall Terms) First-Time Freshmen-Dashboard First-Time Transfer Students-Dashboard Dual Enrollments Students from Participating Alabama High Schools Dual Enrollment Students by Term Dual Enrollment Retention	 17 19 19 20 21 22 22 22 22
Enrollment Full-Time Equivalency by Year and Level Enrollment by Year Enrollment by Major Student Types Enrollment-Dashboard Enrollment by College/Classification/Status Enrollment by Ethnicity/Year Enrollment by Ethnicity/Level Enrollment by Gender Enrollment by Level Age Distribution of Students Average Age by Level and Year Undergraduate Enrollment-Dashboard Graduate Enrollment-Dashboard Online Distance Education Enrollment-Dashboard International Enrollment-Dashboard	 23 25 25 25 26 27 27 27 27 27 28 29 30 31 32

Academics

Retention and Graduation Rates	35
Degrees Offered Fall 2022	36
Degrees Awarded by Major and Year	46
Degrees Awarded by College and Level	49
University Finance	51
Financial Aid by Source and Type	53
Financial Aid by Type	53
Residence Halls and Apartments	54
Student Housing Occupancy by Year	54
Statement of Revenues, Expenses and	
Changes in Net Position	55

33



General University Information

History

From modest beginnings, Jacksonville State University has evolved into the educational center of northeast Alabama. The Alabama Legislature, in the 1882-83 session, created a state normal school when Governor Edward O'Neal signed into law a bill creating the school on February 22, 1883. Jacksonville State Normal School acquired the facilities and equipment of Calhoun College, consisting of 12 acres of land and a two-story brick building. The Board of Directors elected James C. Ryals, Jr. as the first president. The school opened with three instructors: W. J. Borden, mathematics; Eliza A. Bowen, English; and Ida J. Woodward, primary department.

The Normal School remained in operation until 1930 when it became Jacksonville State Teachers College, reflecting an increasingly higher education role for the Institution. Five years later, the College earned regional accreditation from the Southern Association of Colleges and Schools. In 1957, the name again changed to Jacksonville State College when the first graduate program - the master's degree in elementary education - was created.

On August 2, 1966, the State Board of Education was authorized to elevate the College to university status. On August 17, 1967, the Legislature established an independent Board of Trustees for the University and divested jurisdiction from the State Board of Education.

In December, 2010, JSU attained Level 5 accreditation status when the Southern Association of Colleges and Schools Commission on Colleges gave approval for the University to begin offering its first doctoral degree, the Doctor of Science in Emergency Management, beginning Fall semester 2011. JSU was approved to begin offering its second doctoral degree, the Doctor of Nursing Practice, effective Fall 2017.

Presidents

Jacksonville State University has been served by 12 presidents: James G. Ryals, Jr. (1883-85); J. Harris Chappel (1885-86); Carlton Bartlett Gibson (1886-92); J. B. Jarrett (1892-93); Jacob Forney, IV (1893-99); Clarence William Daugette (1899-1942); Houston Cole (1942-71); Ernest Stone (1971-81); Theron E. Montgomery (1981-86); Harold J. McGee (1986-99); William A. Meehan (1999-2015); John M. Beehler (2015-2019); Don C. Killingsworth, Jr. (2020-Present).

Accreditation

Jacksonville State University is accredited by the Southern Association of Colleges and Schools Commission on Colleges (SACSCOC) to award baccalaureate, masters, educational specialist, and doctoral degrees. Questions about the accreditation of Jacksonville State University may be directed in writing to the Southern Association of Colleges and Schools Commission on Colleges at 1866 Southern Lane, Decatur, GA 30033-4097, by calling (404) 679-4500, or by using information available on SACSCOC's website (sacsoc.org).

In addition to JSU's regional accreditation by the Southern Association of Colleges and Schools to award bachelor's, master's, education specialist, and doctoral degrees, the university offers many programs that have received specialized accreditation from state, regional and/or national professional associations and boards.

For additional information regarding accreditation at JSU, please visit our Accreditation and Licensing Information webpage located at: https://www.jsu.edu/institutional-accreditation/accreditation-licensing. html.

2022 Strategic Plan Framework

Discover

As educators, we do not provide the answers. We provide the experiences, environments, and expectations that allow learners to discover the answers.

Commitment 1

In an age of rapid educational change and innovation, we will continue to advance our capacity for creating diverse, meaningful, and accessible learning opportunities that prepare all learners for success.

Goals

1. Experiences

Provide learning experiences that connect learners with real-world knowledge, skills, and opportunities.

2. Environments

Create and provide new learning environments characterized by modern facilities, technological enhancements, active learning, and engaging instruction.

3. Expectations

Promote and assess critical thinking, essential employability skills, diversity and inclusion, and successful degree completion in all learning experiences and environments.

Engage

As a university, we ensure the vibrancy of our campus, community, and region through the benefit of belonging, mutual relationships, and power of place.

Commitment 2

Create symbiotic partnerships that impact the university learning environment, providing additional opportunities for the exchange of ideas, experiential learning, and community engagement, while allowing university members to give back to the community.

2022 Strategic Plan Framework (continued)

Goals

1. Benefit of Belonging

Improve the accessibility of a safe, equitable, diverse campus supportive of all campus and community members.

2. Mutual Relationships

Strengthen partnerships to improve quality of life through collective impact.

3. Power of Place

Ensure a vibrant and successful campus and community that will be attractive to a diverse population.

Reach

As a thriving learning community, we depend on a strong financial foundation based on diverse student enrollment, a spirit of generosity, and a culture of accountability.

Commitment 3

As the higher education landscape is challenged with access and competition, we will commit to advance JSU's financial strength, enrollment goals, and the overall success of students.

Goals

1. Inclusive Enrollment

Attract, enroll, and support undergraduate and graduate students with unique experiences from across the region, state, and globe.

2. Spirit of Generosity

Create a dynamic culture of philanthropy to inspire generosity.

3. Culture of Accountability

Cultivate an environment that promotes and encourages effectiveness, efficiency, innovation, informed practices, optimization, value communication, and transparency while continuously measuring our progress and seeking to expand our financial resources.

Fall 2022 Fast Facts

Enrollment by Level

Undergraduate: 8,311 Graduate: 1,142 Doctoral: 180 Total: 9,633

Highlights

- Overall enrollment is 9,633 and is the highest in JSU history.
- First-Time freshman enrollment of 1,941 is the highest in JSU history.
- Fall undergraduate enrollment headcount of 8,311 is the highest JSU history.
- 1,019 Students participating in the Dual Enrollment program and is the largest number of DE students in JSU history.
- 180 International Student enrollment is the highest in JSU history.
- Fall Credit Hour Production of 111,568 is the highest in JSU history.
- Conferred 2,015 degrees in 2021-2022.

Degrees Awarded in FY 2021-2022 by Level

Undergraduate: 1,423 Graduate: 549 Doctoral: 43 Total: 2,015 Credit Hour Production by Level

Undergraduate: 102,272 Graduate: 8,377 Doctoral: 919 Total: 111,568





University Administration

Office of the President

President

University Auditor University Counsel Communications External Affairs

Academic Affairs

Provost and Senior Vice President

Vice Provost

Institutional Research and Effectiveness Faculty Commons Graduate Studies Online@JSU

Associate Vice Provost

Sponsored Programs Undergraduate Studies and Special Programs International House and Programs

Vice Provost for Student Success

Assistant Vice Provost for Advising Student Success Center Learning Services Disability Resources First- and Second-Year Experience Student Athlete Development

Institutional Accreditation University Registrar

College of Arts and Humanities Dean

Assistant Dean

Art and Design Theatre and Film English English Language Institute History and Foreign Languages Integrated Studies JSU Bands (Marching Southerners, etc.) Music The Writing Center

College of Business and Industry Dean

Associate Dean

Applied Engineering Communication Finance, Economics, and Accounting Lyons & Company, Inc. Department of Management and Marketing Center for Economic Development & Business Research Center for Manufacturing Support Small Business Development Center WLJS Radio/Chanticleer

Don C. Killingsworth, Jr.

Nelson D. Clark Greg Harley Buffy Lockette Leigha Cauthen

Christie Shelton TBA

TBA, Assistant Vice Provost Mica Mecham, Director Channing Ford, Dean Chris Casey, Director

TBA

Michael Wetherholt, Senior Director Lori Owens, Senior Director Chandni Khadka-Walsh, Director

Timothy King

Janet Bavonese Debra James, Director Courtney Peppers, Director Sean Creech, Director Keaton Glass, Director Michelle Green, Director

Kim Presson, Executive Director Emily White, Registrar

Staci Stone

Seth Johnson

Jamie Runnells, Interim Department Head Randy Blades, Department Head Andrea Porter, Department Head Nick Cates, Director Paul Beezley, Department Head Jennie Vaughn, Coordinator Ken Bodiford, Director Renee Baptiste, Department Head Khadeidra Billingsley, Director

Brent Cunningham, Interim TBA

Dana Ingalsbe, Department Head Christopher McCollough, Department Head Julie Staples, Department Head

Mark Hearn, Interim Department Head Jennifer Green, Director Matt Rosser, Director Ken Grissom, Director Ben Cunningham, Director

University Administration (Continued)

College of Education and Professional Studies

Dean

Associate Dean

Curriculum and Instruction Counseling and Instructional Support Family and Consumer Sciences Secondary Education Center for Autism Studies Clinical Experiences Teacher Education Services In-Service Center Instructional Services Child Development Center

College of Health Professions and Wellness Dean

Associate Dean/Chief Nursing Administrator Kinesiology Respiratory Therapy Graduate and Online Academic Services Center for Best Practices in Teaching and Learning Clinical Services

College of Science and Mathematics

Dean

Biology Chemistry and Geosciences Math, Computing and Information Sciences Center for Information Security Assurance Strategic Planning and Special Projects Herbarium Planetarium

College of Social and Behavioral Sciences Dean

Criminal Justice and Forensic Investigation Emergency Management and Public Administration Military Science Sociology and Political Science Psychology Social Work Center for Applied Forensics Center for Behavioral Studies Center for Best Practices in Law Enforcement Center for Disaster Preparedness and Community Resilience Center for Emergency Preparedness

Houston Cole Library Dean

Public Services Technical Services

Kimberly White Stacie Wolbert, Interim

Christie Calhoun, Interim Department Head Melanie Wallace, Department Head Christi Trucks, Department Head Linda Mitchell, Interim Department Head Kimberly White, Director Maria Hayes, Coordinator Brandy Russell, Director Brandi Caldwell, Director Courtney Christopher, Director Shenikia Truss, Director

Tracey Matthews

Betsy Gulledge Gina Mabrey, Department Head Ed Goodwin, Department Head Tammy Johnson, Director Melissa Duckett & Andrea Rains, Co-Directors Amber Law, Director

Tim Lindblom

Lori Hensley, Department Head L. Joe Morgan, Department Head Jan Case, Department Head Eric Gamess, Director Pete Conroy, Director Jimmy Triplett, Curator Laura Weinkauf, Coordinator

Maureen Newton

H. Dean Buttram, Department Head Tanveer Islam, Department Head LTC Travis Easterling, Dir, Prof of Mil. Science Erin Rider, Department Head Paige McKerchar, Department Head Maureen Newton, Department Head Mark Hopwood, Director Paige McKerchar, Director Kaleb Littlejohn, Director Jane Kushma, Director Sky Huang, Director

John-Bauer Graham

John Upchurch, Department Head Jodi Poe, Department Head

University Administration (Continued)

Athletics

Director of Athletics

Senior Associate Athletic Director Assistant Athletic Director Academics and SWA Assistant Athletic Director/Compliance Associate Athletic Director/Media Relations Cheerleading Coach Coordinator of Athletic Operations **Director of Sports Performance** Head Soccer Coach Head Softball Coach Head Trainer Head Baseball Coach Head Football Coach Head Men's Basketball Coach Head Men's & Women's Golf Coach Head Men's and Women's Tennis Coach Head Volleyball Coach Head Women's Basketball Coach Head Women's & Men's Track/Cross Country Coach **Rifle Team Coach** Strength and Conditioning Coach

Enrollment Management Vice President

Associate Vice President

Financial Aid and Scholarships Military and Post Traditional Student Services Enrollment Initiative/Transfer Pathways Undergraduate Admissions and Recruitment Marketing and Communication

Finance and Administration

Senior Vice President

Auxilliary Services Student Accounts Camps, Conferences and Motor Pool Capital Planning and Facilities Controller Human Resources Procurement and Fixed Assets

Information Technology

Vice President

Enterprise Information Systems Network Architecture and Infrastructure Support Systems and Security Technology Support

Greg Seitz

Greg Bonds Tracy Broom Misty Ray Josh Underwood Brett Langston TBA John Beale Neil Macdonald Jana McGinnis Daniel Lindsey Jim Case **Rich Rodriguez** Ray Harper **Robbie Fields** Mike Mucci Todd Garvey **Rick Pietri** Matthew Boone Ron Frost Blake McCall

Emily Messer

Jessica Wiggins Charlotte Cole, Director Justin Parker, Director Kelly Martin, Director Lauren Findley, Director Tim Garner, Chief Marketing Officer

Arlitha Williams-Harmon

Kevin Hoult, Director Alice Wudarczyk, Assistant Controller Trent Sheffield, Assistant Director David Thompson, Director TBA Allison Casey, Director Denise Hunt, Director

Vinson Houston

Kristin Johnson, Director Mark Matthews, Director Brad McGriff, Director Matt Chumley, Director

University Administration (Continued)

Student Affairs

Vice President

Community Standards & Title IX Counseling Dean of Students Diversity and Inclusion Housing Operations and Residence Life Office on Violence Against Women University Police RMC/JSU Health Center University Recreation

University Advancement

Vice President Advancement Services Alumni Relations University Development

Terry Casey

Jasmin Nunez, Director Julie Nix, Director Josh Robinson, Dean Charlcie Vann, Director Brooke Lyon & Rochelle Smith, Directors Jana Pickette, Coordinator Michael Barton, Director, Public Safety Chief Anmarie Chandler, CRNP Dominic DiMauro, Director

Emily Messer

Justin Quinn, Acting Director Kaci Ogle, Director Bill Nash, Executive Director

University Administrative Structure

Board of Trustees

Trustee Name

- The Honorable Kay Ivey Senator Vivian Davis Figures (Vice Chair) Ms. Gale Saxon Main Mr. Anthony A. Smoke Mr. Gregory Brown Mr. Clarence W. Daugette III Mr. Randall Jones (Chair) Mr. Rustv Fuller Mr. Drew Linn Mr. Randv Owen Mr. Tony Ingram
- District Governor of Alabama First Second Third Third Fourth Fifth Sixth Seventh In-State At-Large Out-of-State At-Large
- Term President, Ex Officio 2012-2023 2012-2023 2019-2022 2016-2027 2012-2023 2008-2027 2016-2025 2020-2025 2000-2024 2015-2027

President

Dr. Don C. Killingsworth, Jr.

President's Cabinet

Dr. Christie Shelton, Provost and Senior Vice President for Academic Affairs Dr. Arlitha Williams-Harmon, Senior Vice President for Finance and Administration/CFO Dr. Emily Messer, Vice President for Enrollment Management and University Advancement Mr. Vinson Houston, Vice President for Information Technology Mr. Terry Casey, Vice President for Student Affairs Mr. Greg Harley, University Counsel Mr. Greg Seitz, Athletic Director Ms. Leigha Cauthen, Director of External Affairs University Executive Council Dr. Don C. Killingsworth, Jr., President Dr. Christie Shelton, Provost and Senior Vice President for Academic Affairs Dr. Arlitha Williams-Harmon, Senior Vice President for Finance and Administration/CFO Dr. Emily Messer, Vice President for Enrollment Management and University Advancement Dr. Tim King, Vice Provost for Student Success Mr. Vinson Houston, Vice President for Information Technology Mr. Terry Casey, Vice President for Student Affairs Mr. Greg Harley, University Counsel Mr. Greg Seitz, Athletic Director TBA, Vice Provost TBA, Associate Vice Provost Dr. Staci Stone, Dean, College of Arts and Humanities Dr. Brent Cunningham, Interim Dean, College of Business and Industry Dr. Kimberly White, Dean, College of Education and Professional Studies Dr. Tracey Matthews, Dean, College of Health Professions and Wellness Dr. Maureen Newton, Dean, College of Social and Behavioral Sciences Dr. Tim Lindblom, Dean, College of Science and Mathematics

Mr. John-Bauer Graham, Dean, Library Services

Mr. Skip Clark, Chief Internal Auditor

Mr. Tim Garner, Chief Officer, Marketing

Ms. Allison Casey, Director, Human Resources

TBA, Assistant Vice Provost, Institutional Research and Effectiveness

Ms. Emily White, Registrar

TBA, Controller

Mr. Michael Barton, Director of Public Safety, Chief of Police

Dr. Wendy Stephens, President, Faculty Senate

Ms. Jewelishia Johnson, President, Student Government Association







entrees & Vegetables

In-State Fall Tuition, Room and Board by Year					
Description	2018	2019	2020	2021	2022
Undergraduate Tuition	\$3,888	\$3,888	\$3,888	\$3,888	\$3,996
Graduate Tuition	\$3,438	\$3,600	\$3,600	\$3,600	\$3,690
Doctoral Tuition	\$3,438	\$3,600	\$3,600	\$3,600	\$3,690
Estimated on Campus Room & Board	\$3,747	\$4,000	\$4,055	\$4,160	\$4,320

Undergraduate tuition based on 12 credit hour course load in state. Graduate/Doctoral tuition based on 9 credit hour course load in state. Fall 2022 Block Rate Tuition - \$4,995 for Freshmen and Sophomores taking 12-18 hours in state.

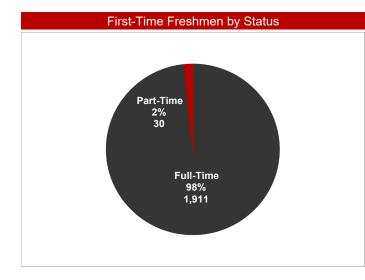
			Offic	e of Admission	IS			
		Freshmen				Transfer		
	Applied	Accepted	Enrolled	Percentage	Applied	Accepted	Enrolled	Percentage
2022	12,570	9,863	1,941	20%	1,261	785	475	61%
2021	10,483	8,003	1,818	23%	1,422	950	555	58%
2020	10,932	6,963	1,313	19%	1,578	1,053	643	61%
2019	10,217	5,589	1,493	27%	1,384	1,035	629	61%
2018	6,108	3,243	1,073	33%	1,211	966	568	59%

	Average ACT	Scores for First-Tin	ne/Full-Time Freshm	nen	
	Fall 2018	Fall 2019	Fall 2020	Fall 2021	Fall 2022
English	23.7	21.9	21.6	20.0	20.0
Math	21.2	19.9	19.7	18.6	18.7
Science	22.9	21.7	21.6	20.1	20.3
Reading	24.4	23.0	22.7	20.8	21.3
Composite	22.7	21.4	21.2	19.8	19.9
Students	943	1,308	1,159	1,279	1,017

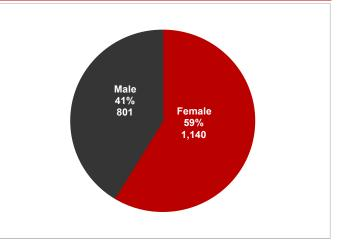
First-Time Freshmen - Fall 2022

The **1,941** First-Time Freshmen account for **20%** of overall university enrollment and **23%** of undergraduate enrollment.

	First-Ti	ne Freshmen by College
College of A	ts & Humanities	249
College of B	usiness & Industry	385
College of E	ducation & Professional Studies	213
College of H	ealth Professions & Wellness	534
College of Se	cience & Mathematics	245
College of Se	ocial & Behavioral Sciences	315
Grand Total		1,941
	First-Time Fre	shmen by Gender and Ethnicity
Male	American Indian or Alaska Native	4
	Asian or Asian American	15
	Black or African American	289
	White	398
	Unknown	95
	Total	801
Female	American Indian or Alaska Native	6
	Asian or Asian American	17
	Black or African American	338
	White	656
	Unknown	123
	Total	1,140
Grand Total		1,941



First-Time Freshmen by Gender

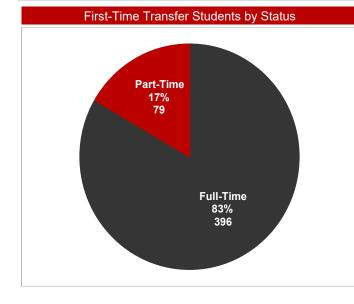


First-Time Transfer Students - Fall 2022

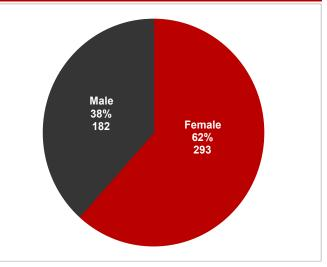
The **475** First-Time Transfer Students account for **5%** of overall university enrollment.

	First-Time Transfer Students by College		
College of Arts & Humanities	46		
College of Business & Industry	114		
College of Education & Professional Studies	81		
College of Health Professions & Wellness	128		
College of Science & Mathematics	33		
College of Social & Behavioral Sciences	73		
Grand Total	475		

	First-T	ime Transfer Students by Gender and Ethnicity
Male	Asian or Asian American	1
	Black or African American	32
	Native Hawaiian or Other Pacific Islander	1
	White	129
	Unknown	19
	Total	182
Female	American Indian or Alaska Native	1
	Asian or Asian American	3
	Black or African American	64
	Native Hawaiian or Other Pacific Islander	1
	White	175
	Unknown	49
	Total	293
Grand Total		475

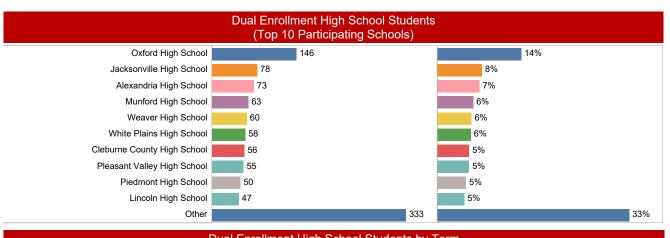


First-Time Transfer Students by Gender

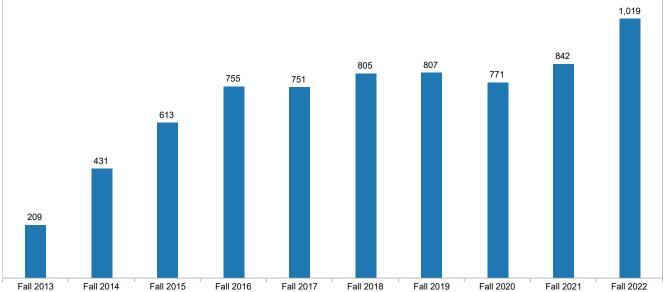


Dual Enrollment Students - Fall 2022

The 1,019 Dual Enrollment Students account for 11% of overall university enrollment and 12% of undergraduate enrollment.







Dual Enrollment Retention

		Baar Enronnont rote		
Cohort	Dual Enrollment Students	* Dual Enrollment Cohort	** # Retained	% Retained
Fall 2012	194	88	38	43.2%
Fall 2013	209	100	31	31.0%
Fall 2014	431	198	79	39.9%
Fall 2015	613	222	90	40.5%
Fall 2016	755	339	92	27.1%
Fall 2017	751	312	85	27.2%
Fall 2018	805	265	105	39.6%
Fall 2019	807	205	101	49.3%
Fall 2020	771	120	104	86.7%
Fall 2021	842	147	102	69.4%

* Dual Enrollment Cohort - Dual enrollment seniors that are expected to graduate high school before the subsequent Fall semester. ** # Retained - Members of the dual enrollment cohort who enroll at JSU the subsequent Fall semester as first-time freshmen.

Enrollment

0

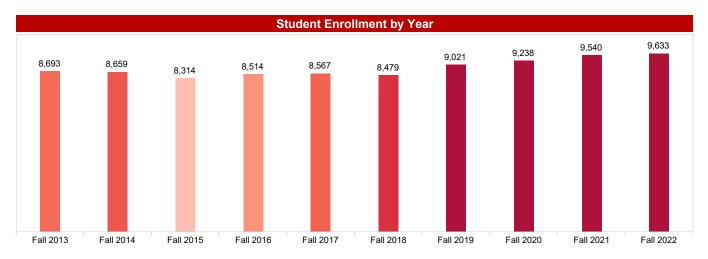


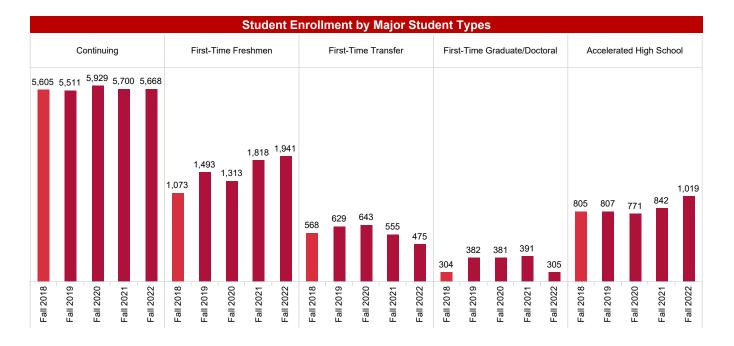
Enrollment and FTE - Fall 2022

	Full-Tir	ne Equivalency by Year & Lev	vel	
Term	Undergraduate	Graduate	Doctoral	Grand Total
Fall 2022	7,214	719	65	7,997
Fall 2021	6,997	735	89	7,821
Fall 2020	6,723	734	94	7,552
Fall 2019	6,671	575	77	7,323
Fall 2018	6,210	519	58	6,788

1 Undergraduate FTE = Full-Time Undergrad Students + (Part-Time Undergraduate Students * .403543) 1 Graduate/Doctoral FTE = Full-Time Graduate Students + (Part-Time Graduate Students * .301702)



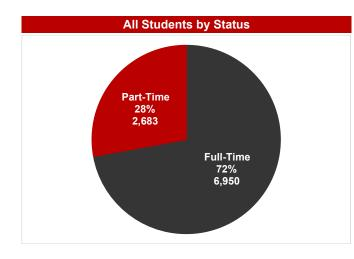


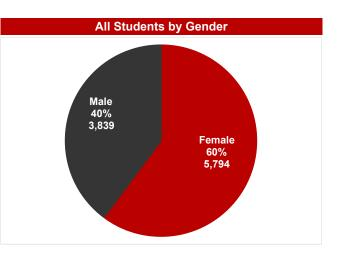


Overall Enrollment - Fall 2022

All	Students by College
College of Arts and Humanities	980
College of Business and Industry	1,639
College of Education and Professional Studies	1,379
College of Health Professions and Wellness	2,084
College of Science and Mathematics	837
College of Social and Behavioral Sciences	1,458
Other	1,256
Grand Total	9,633

	All Stude	nts by Gender and Ethnicity
Male	White	2,336
	Black or African American	928
	Unknown	483
	Asian or Asian American	58
	American Indian or Alaska Native	20
	Hispanic/Latino	5
	Native Hawaiian or Other Pacific Islander	9
	Total	3,839
Female	White	3,710
	Black or African American	1,378
	Unknown	595
	Asian or Asian American	69
	American Indian or Alaska Native	24
	Hispanic/Latino	15
	Native Hawaiian or Other Pacific Islander	3
	Total	5,794
Grand Total		9,633





			A	II Stud	lents by	Colle	ge, Clas	sifica	tion, and	l Statu	s				
	College of and Hum		College Business Indus	s and	Colleg Educatio Profess Studi	n and ional	College of Professio Welln	ns and	College of and Mathe		College of and Beha Scient	avioral	Othe	er	Grand Total
Class	Full- Time	Part- Time	Full- Time	Part- Time	Full- Time	Part- Time	Full- Time	Part- Time	Full- Time	Part- Time	Full- Time	Part- Time	Full- Time	Part- Time	rotar
Freshman	330	16	550	43	272	12	670	24	333	17	442	21	149	1,044	3,923
Sophomore	127	17	290	28	179	16	343	35	132	16	208	21	1	7	1,420
Junior	155	15	279	35	191	13	313	38	98	16	235	40	0	0	1,428
Senior	160	53	203	90	235	54	290	57	118	32	160	45	8	35	1,540
Graduate	42	65	53	68	169	238	81	97	44	31	88	154	2	10	1,142
Doctoral	0	0	0	0	0	0	0	136	0	0	0	44	0	0	180
Grand Total	814	166	1,375	264	1,046	333	1,697	387	725	112	1,133	325	160	1,096	9,633

All Students by Ethnicity and Year					
Race/Ethnicity	Fall 2018	Fall 2019	Fall 2020	Fall 2021	Fall 2022
American Indian or Alaska Native	46	36	38	45	44
Asian or Asian American	101	105	108	109	127
Black or African American	1,592	1,803	1,948	2,220	2,306
Hispanic/Latino	71	51	41	38	20
Native Hawaiian or Other Pacific Islander	6	4	6	11	12
White	6,161	6,254	6,268	6,146	6,046
Unknown	502	768	829	971	1,078
Grand Total	8,479	9,021	9,238	9,540	9,633

All Students by Ethnicity and Level								
	Undergr	aduate	Grad	Graduate Do		oral	Grand	Total
Race/Ethnicity	Students	Percentage	Students	Percentage	Students	Percentage	Students	Percentage
American Indian or Alaska Native	36	0.4%	8	0.1%	0	0.0%	44	0.5%
Asian or Asian American	94	1.0%	30	0.3%	3	0.0%	127	1.3%
Black or African American	1994	20.7%	261	2.7%	51	0.5%	2306	23.9%
Hispanic/Latino	15	0.2%	4	0.0%	1	0.0%	20	0.2%
Native Hawaiian or Other Pacific Islander	11	0.1%	1	0.0%	0	0.0%	12	0.1%
White	5158	53.5%	772	8.0%	116	1.2%	6046	62.8%
Unknown	1003	10.4%	66	0.7%	9	0.1%	1078	11.2%
Grand Total	8311	86.3%	1142	11.9%	180	1.9%	9633	100.0%

	All Students by Gender		All Studer	nts by Level	
Gender	Students	Percentage		Students	Percentage
Male 3,839	3,839	39.85%	39.85% Undergraduate Lower Level 5,343		
			Undergraduate Upper Level	2,968	30.8%
Female	5,794	60.15%	Graduate	1,142	11.9%
Grand Total 9,633		Doctoral	180	1.9%	
	9,633	100.00%	Grand Total	9,633	100.0%

Distribution by Age of Students - Fall 2022

		All Stude	nts by Status and A	ge Distribution		
Status	Age	Fall 2022	Fall 2021	Fall 2020	Fall 2019	Fall 2018
Full-Time	Under 18	46	46	31	27	21
	18-19	2,882	2,597	2,290	2,262	1,912
	20-21	2,110	2,201	2,166	2,022	1,966
	22-24	1,155	1,107	1,201	1,145	1,102
	25-29	359	351	365	382	343
	30-34	162	154	182	178	136
	35-39	92	110	109	97	92
	40-44	56	84	60	63	58
	45-49	42	47	43	33	34
	50-64	45	30	30	31	41
	65+	0	1	2	2	2
	Unknown	1	1	5	1	0
	Total	6,950	6,729	6,484	6,243	5,707
Part-Time	Under 18	971	802	746	768	763
	18-19	113	90	76	90	82
	20-21	107	147	118	146	157
	22-24	361	398	388	438	432
	25-29	335	399	391	375	419
	30-34	195	268	264	277	286
	35-39	175	204	271	245	230
	40-44	167	178	179	166	172
	45-49	109	158	171	144	110
	50-64	141	159	143	119	113
	65+	7	8	7	8	7
	Unknown	2	0	0	2	1
	Total	2,683	2,811	2,754	2,778	2,772
Grand Total		9,633	9,540	9,238	9,021	8,479

	All Students by Aver	age Age	
Term	Undergraduate	Graduate	Doctoral
Fall 2021	21.4	32.5	37.8
Fall 2020	21.6	33.0	36.7
Fall 2019	21.6	33.2	37.9
Fall 2018	21.8	33.1	38.4
Fall 2022	21.0	32.1	38.1

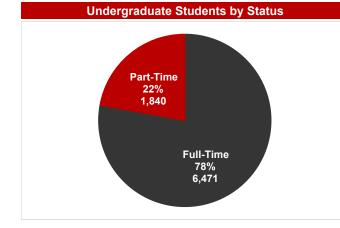
Undergraduate Student Enrollment - Fall 2022

The 8,311 Undergraduate Students account for 86% of overall university enrollment.

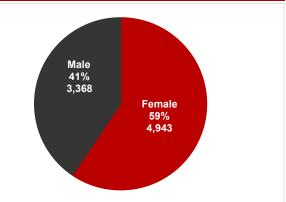
Undergraduate Students by College			
College of Arts and Humanities	873		
College of Business and Industry	1,518		
College of Education and Professional Studies	972		
College of Health Professions and Wellness	1,770		
College of Science and Mathematics	762		
College of Social and Behavioral Sciences	1,172		
Other	1,244		
Grand Total	8,311		

Undergraduate Students by Gender and Ethnicity

Gender	Race/Ethnicity	
Male	American Indian or Alaska Native	17
	Asian or Asian American	38
	Black or African American	831
	Hispanic/Latino	4
	Native Hawaiian or Other Pacific Islander	9
	White	2,024
	Unknown	445
	Total	3,368
Female	American Indian or Alaska Native	19
	Asian or Asian American	56
	Black or African American	1,163
	Hispanic/Latino	11
	Native Hawaiian or Other Pacific Islander	2
	White	3,134
	Unknown	558
	Total	4,943
Grand Total		8,311



Undergraduate Students by Gender

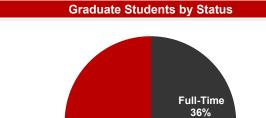


Graduate Student Enrollment - Fall 2022

The **1,322** Graduate Students account for **14%** of overall university enrollment.

Graduate Students by College			
College of Arts and Humanities	107		
College of Business and Industry	121		
College of Education and Professional Studies	407		
College of Health Professions and Wellness	314		
College of Science and Mathematics	75		
College of Social and Behavioral Sciences	286		
Other	12		
Grand Total	1,322		

	Graduate St	tudents by Gender and Ethnicity
Male	American Indian or Alaska Native	3
	Asian or Asian American	20
	Black or African American	97
	Hispanic/Latino	1
	White	312
	Unknown	38
	Total	471
Female	American Indian or Alaska Native	5
	Asian or Asian American	13
	Black or African American	215
	Hispanic/Latino	4
	Native Hawaiian or Other Pacific Islander	1
	White	576
	Unknown	37
	Total	851
Grand Total		1,322

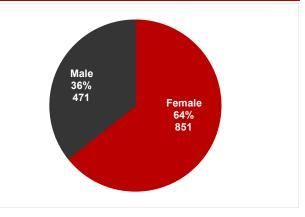


479

Part-Time

64% 843

Graduate Students by Gender



Online Distance Education Student Enrollment - Fall 2022

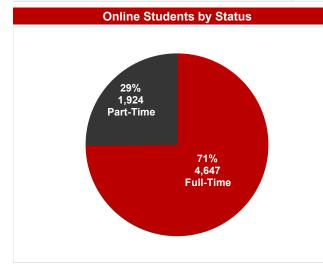
6,571 students are enrolled in at least one online course this fall.

2,087 students are enrolled exclusively in Distance Education courses this fall.

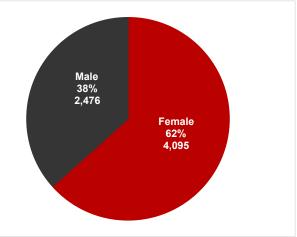
Online Students by College			
College of Arts & Humanities	584		
College of Business & Industry	1,247		
College of Education & Professional Studies	872		
College of Health Professions and Wellness	1,612		
College of Science & Mathemathics	465		
College of Social & Behavioral Sciences	1,117		
Other	674		
Grand Total	6,571		

* Distinct student count of students taking 1 or more online courses

	Online Students by Gender and Ethnicity			
Male	American Indian or Alaska Native	12		
	Asian or Asian American	27		
	Black or African American	638		
	Hispanic/Latino	3		
	Native Hawaiian or Other Pacific Islander	7		
	White	1,558		
	Unknown	231		
Female	American Indian or Alaska Native	15		
	Asian or Asian American	48		
	Black or African American	995		
	Hispanic/Latino	8		
	Native Hawaiian or Other Pacific Islander	3		
	White	2,629		
	Unknown	397		
Grand Total		6,571		



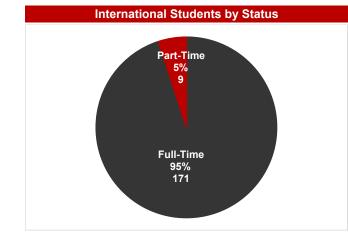
Online Students by Gender



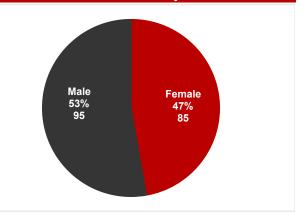
International Student Enrollment - Fall 2022

The **180** International Students account for **1.9%** of overall university enrollment.

	Inter	national Students by College
College of A	Arts and Humanities	9
College of E	Business and Industry	53
College of E	Education and Professional Studies	3
College of H	Health Professions and Wellness	20
College of Science and Mathematics		76
College of Social and Behavioral Sciences		15
Other		4
Grand Total	I	180
	Internation	al Students by Gender and Ethnicity
Male	Asian or Asian American	37
	Black or African American	11
	White	23
	Unknown	24
	Total	95
Female	Asian or Asian American	28
	Black or African American	12
	Hispanic/Latino	1
	White	26
	Unknown	18
	Total	85
Grand Tota	al	180



International Students by Gender



Academics

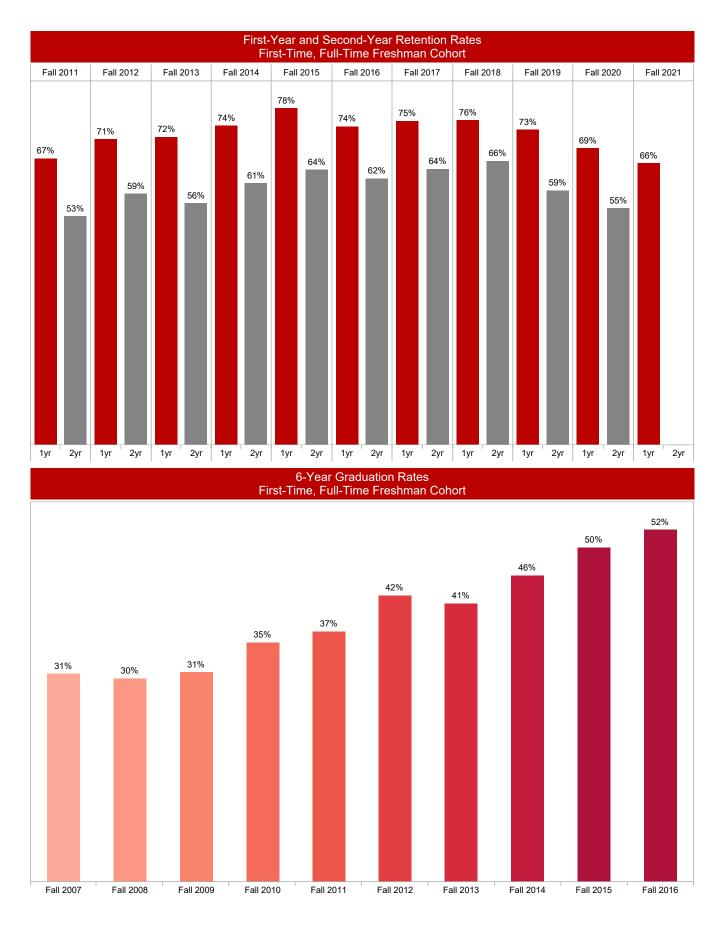
Brewer Hall

School of Human Services & Social Sciences

885 Pelham Rd N



Retention and Graduation Rates



Degrees Offered Fall 2022 With Institutional and Program Accreditations and Certifications								
Unit	School	Discipline	Degrees Approved to Award	Accreditation or Certification Agency	Concentrations	Accredited Through		
Jacksonville State University			Bachelors	SACSCOC		2024		
			Masters	SACSCOC		2024		
			Education Specialist	SACSCOC		2024		
			Doctor of Nursing Practice	SACSCOC		2024		
			Doctor of Science	SACSCOC		2024		
College of Arts and Humanities		Art	B.A.	NASAD		2025		
			B.F.A.	NASAD	Art History	2025		
					Ceramics	2025		
					Drawing	2025		
					Graphic Design	2025		
					Painting	2025		
					Photography	2025		
					Printmaking	2025		
			M.F.A.	NASAD	Visual Communication and Design	2025		
		English	B.A.		Creative Writing			

For additional information regarding accreditation at JSU, please visit our *Accreditation and Licensing Information* webpage located at: https://www.jsu.edu/institutional-accreditation/accreditation-licensing.html

		With Institutiona	Degrees Offered al and Program Accr	Fall 2022 editations and Ce	ertifications	
Unit College of Arts and Humanities	School	Discipline English	Degrees Approved to Award B.A.	Accreditation or Certification Agency	Concentrations Literature	Accredited Through
					Professional Writing	
			M.A.			
			Graduate Certificate		Teaching College Literature	
					Teaching College Writing	
		Film	B.A.			
		Foreign Languages	B.A.		French	
					Spanish	
		History	B.A., M.A.			
		Integrated Studies	B.A., M.A.			
		Music	B.A.	NASM	General Music	2028
					Music Education	2028
					Performance - Instrumental	2028
					Performance - Jazz	2028
					Performance - Piano	2028

		With Institutional	Degrees Offered and Program Accr		ertifications	
Unit College of Arts and Humanities	School	Discipline Music	Degrees Approved to Award B.A.	Accreditation or Certification Agency NASM	Concentrations Performance - Voice	Accredited Through 2028
			M.A.	NASM	General Music	2028
					Music Education	2028
		Theatre	B.A.	NAST	Performance	2025
					Production	2025
College of Business and ndustry		Accounting	B.S.	AACSB		2023
		Applied Electronics Engineering	B.S.	ATMAE		2024
		Applied Manufacturing Engineering	B.S.	ATMAE	Design and Automation	2024
					Manufacturing Management	2024
		Business Administration	M.B.A.	AACSB	Accounting	2023
					General	2023
					Healthcare Administration	2023
		Communication	B.A.	ACEJMC	Digital Journalism	2023
					Digital Media Production	2023
					Public Relations/Advertising	2023

	With Institutional and Program Accreditations and Certifications										
Unit	School	Discipline	Degrees Approved to Award	Accreditation or Certification Agency	Concentrations	Accredited Through					
College of Business and Industry	301001	Economics	B.A.	Agency	Concentrations	Through					
			B.S.	AACSB		2023					
		Finance	B.S.	AACSB		2023					
		Industrial Leadership	B.S.	ATMAE		2024					
		Management	B.S.	AACSB	Entrepreneurship	2023					
					Human Resource Management	2023					
					Information Management/ E-Commerce	2023					
		Manufacturing Systems Technology	M.S.	ATMAE		2024					
		Marketing	B.S.	AACSB		2023					
		Occupational Safety & Health Management	B.S.	ATMAE		2024					
College of Education and Professional		Counselor Education	M.S., Ed.S	CACREP	Clinical Mental Health	2026					
Studies			_		School Counseling	2026					
				CAEP	School Counseling	2028					
		Curriculum and Instruction	B.S. Ed.	CAEP	Early Childhood/Elementary Education P-3/K-6	2028					
			M.S. Ed.	CAEP	Early Childhood/Special Education	2028					

Degrees Offered Fall 2022

	With Institutional and Program Accreditations and Certifications								
11 14	Ocheck		Degrees Approved	Accreditation or Certification	0	Accredited			
Unit College of	School	Discipline Curriculum and	to Award	Agency	Concentrations	Through			
Education and Professional Studies		Instruction	B.S. Ed., M.S. Ed.	CAEP	Collaborative K-6/6-12	2028			
		Early Childhood Education	M.S. Ed.	CAEP	General	2028			
					Special Education	2028			
		Education, General	Ed.S.	CAEP	Physical Education	2028			
		Elementary Education	M.S.Ed.	CAEP		2028			
		Family & Consumer Sciences	B.S.	AAFCS	Child Development	2023			
					Community Nutrition	2023			
					Hospitality and Culinary Management	2023			
					Human Sciences	2023			
					Merchandising	2023			
				AAFCS/ACEND	Dietetics	2023/2024			
		Instructional Leadership	M.S. Ed., Ed.S	CAEP		2028			
		Instructional Technology	M.S. Ed.						
		Library Media	M.S. Ed., Ed.S	CAEP		2028			
		Reading Specialist	M.S. Ed.	CAEP		2028			

Degrees Offered Fall 2022

		With Institutiona	Degrees Offered I and Program Accr		ertifications	
Unit	School	Discipline	Degrees Approved to Award	Accreditation or Certification Agency	Concentrations	Accredited Through
College of Education and Professional Studies		Secondary Education	B.S. Ed.	CAEP/AAFCS	Business/Marketing Education	2028/2023
					Family & Consumer Sciences	2028/2023
			M.S. Ed.	CAEP	Business/Marketing Education	2028
					Family & Consumer Sciences	2028
			B.S. Ed., M.S. Ed.	CAEP	Biology	2028
					English Language Arts	2028
					General Science	2028
					History	2028
					Mathematics	2028
					Social Studies	2028
		Teacher Leader	Ed.S	CAEP		2028
College of Iealth Professions		Athletic Training	МАТ	CAATE		2027
ind Wellness		Exercise Science & Wellness	B.S.		Human Performance	
					Clinical	
		Health and Physical Education	B.S. Ed.	CAEP	P-12 Teacher Education	2028

		With Institutiona	Degrees Offered I and Program Accr	Fall 2022 editations and Ce	ertifications	
Unit	School	Discipline	Degrees Approved to Award	Accreditation or Certification Agency	Concentrations	Accredited Through
College of Health Professions and Wellness		Physical Education	M.S. Ed.	CAEP	P-12 Teacher Education	2028
					Human Performance	2028
					Nutrition	2028
			Ed.S	CAEP		2028
		Respiratory Therapy	B.SR.T.	CoARC		2022
		Sport Management	M.S.			
				CAEP	Teacher Certification	2028
		Sport Management and Recreation Studies	B.S.		Recreational Leadership	
					Sport Management	
	School of Nursing	Nursing	B.S.N., M.S.N, DNP	CCNE		2023
		Population Health Nursing	Graduate Certificate	CCNE	Emergency Preparedness Nursing Coordinator	2023
					Nursing Education	2023
			M.S.N.	CCNE		2023
College of Science and Mathematics		Biology	B.A.			
			B.S.		Cellular and Molecular Biology	

		With Institutional	Degrees Offered and Program Accr	Fall 2022 editations and Ce	ertifications	
Unit College of	School	Discipline Biology	Degrees Approved to Award B.S.	Accreditation or Certification Agency	Concentrations	Accredited Through
Science and Mathematics		blology	0.3.		Ecology and Environmental Biology	
					Marine Biology	
					Organismal Biology	
					Pre-Health Professional Biology	
			M.S.			
		Chemistry	B.S.		Applied Chemistry	
			-		Medicinal Chemistry	
				ACS Certified	General Chemistry	2022
		Computer Information Systems	B.S.	CAC of ABET	Data Science	2023
					General	2023
					Information Assurance	2023
					Web Development	2023
		Computer Science	B.S.	CAC of ABET	Data Science	2023
					Game Development	2023
					General	2023

		With Institutional	Degrees Offered and Program Accr		ertifications	
Unit College of	School	Discipline Computer Science	Degrees Approved to Award B.S.	Accreditation or Certification Agency CAC of ABET	Concentrations	Accredited Through
Science and Mathematics					Information Assurance	2023
		Computer Systems and Software Design	M.S.	CAC of ABET		2023
		Drone Piloting and Spacial Data Analytics	Undergraduate Certificate			
		Geographical Information Science and Technology	M.S			
		Geography	B.S.		General	
				Geospatial Technology		
		Mathematics	B.S.			
					General	
					Traditional	
			M.S.			
		Sustainable Trail Science	Undergraduate Certificate			
College of Social and Behavioral		Criminal Justice	B.S.			
Sciences			M.S.			
	Emergency Management	B.S., M.S., D.Sc.				
		Forensic Investigation	B.S.		Track I Criminal Investigations	

Unit	School	Discipline	Degrees Approved to Award	Accreditation or Certification Agency	Concentrations	Accredited Through
College of Social and Behavioral Sciences	Forensic Investigation	B.S.		Track II Forensic/Laboratory Technician		
	Political Science	B.A.				
	Psychology	B.S.				
		M.S.	ABAI		2023	
		Public Administration	M.P.A.	NASPAA	Administrative Management	2027
					Criminal Justice	2027
					Emergency Management	2027
					Political Science	2027
	Social Work	B.S.W.	CSWE		2026	
		M.S.W.	CSWE		2026	
		Sociology	B.S., B.A.			

Degrees Offered Fall 2022

Major		Degrees Awarded	2017 2010	2018 2010	2010 2020	2020 2024	2024 202
Major	Degree	Concentration	2017-2018	2018-2019	2019-2020	2020-2021	2021-202
Accounting	Bachelor of Science		50	32	52	49	3
Applied Behavior Analysis	Master of Science		0	0	0	0	
Applied Electronic Engineering	Bachelor of Science		7	5	6	12	
Applied Manufacturing Engineer	Bachelor of Science	Design and Automation	6	14	17	9	1
		Manufacturing Management	9	7	7	6	
Art	Bachelor of Arts		1	1	7	6	
		Art History	0	0	0	0	
		Graphic Design	2	1	0	1	
		Photography	1	0	0	0	
	Bachelor of Fine Arts	Ceramics	0	1	0	0	
		Drawing	0	3	1	1	
		-					
		Graphic Design	7	14	13	14	1
		Painting	1	0	4	0	
		Photography	5	1	2	0	
Biology	Bach of Science in Education	General Science	0	0	0	3	1
	Bachelor of Arts		2	2	6	3	(
		General	0	4	0	0	
		Natural History	0	1	0	0	(
	Bachelor of Science		0	0	0	0	
		Cellular and Molecular Biology	5	13	9	10	8
		Ecology Environmental BY	5	7	7	7	4
		Marine Biology	2	0	4	2	
		Organismal Biology	4	5	4	- 7	:
					- 28		
		Pre-Health Prof Biology	23	16		33	32
	Master of Science		11	16	11	14	12
	Master of Science in Education		1	0	1	1	:
Biology - Education	Bach of Science in Education		1	1	1	0	(
		General Science	9	3	11	0	(
Business Administration	Master of Business Admin	Accounting	1	5	5	2	ţ
		General	31	18	22	26	36
Business Economics	Bachelor of Science		5	4	4	3	2
Business Marketing Education	Bach of Science in Education		2	2	0	0	(
5	Master of Science in Education		0	0	2	0	(
Chemistry	Bachelor of Science	Applied Chemistry	1	3	5	4	
onemiaty				0	0	- 0	
		Gen Chemistry with ACS Cert	0				2
		General	2	1	1	0	(
		Medicinal Chemistry	0	0	0	0	
		Pre-Health Prof Chemistry	0	0	0	1	2
		Prof Chemistry with ACS Cert.	3	0	4	0	(
		Professional Chemistry	1	0	0	0	(
Collaborative Ed Secondary	Master of Science in Education		2	0	0	0	(
Collaborative Educ K-6, 6-12	Bach of Science in Education		8	5	1	0	(
	Master of Science in Education		16	8	0	0	(
Communication	Bachelor of Arts		0	1	0	0	(
		Broadcast	23	17	19	17	20
		Digital Journalism	9	3	19	5	
							4
		Print Journalism	1	0	0	1	(
		Public Relations	18	23	22	21	2:
Community Health Nursing	Master of Science in Nursing		2	1	1	0	(
		Emergency Management	1	1	0	0	(
		Nursing Education/Educator	7	3	0	0	(
Computer Information Systems	Bachelor of Science	General	9	6	12	6	1:
		Info Security & Assurance	8	11	14	11	:
		Web Technologies & Develop	0	2	4	1	
Computer Science	Bachelor of Science	Game Development	8	3	4	10	4
		General	6	10	12	11	1:

		Degrees Awarded	0017 0015	0046 0046	0046 0005	0000 000	0001.00-
Major Computer Science	Degree Bachelor of Science	Concentration	2017-2018	2018-2019	2019-2020	2020-2021	2021-2022
·		Info Security & Assurance	2	8	13	6	7
Counselor Education	Educational Specialist	Clinical Mental Hith Counsel	3	3	6	6	ţ
		School Counseling Education	5	1	13	6	8
	Master of Science		0	0	0	2	C
		Clinical Mental HIth Counsel	13	7	7	7	ç
		Community Agency Counseling	1	0	0	0	C
		School Counseling Ed Cert	4	3	2	1	C
		School Counseling Ed Non Ce	2	8	4	2	7
Criminal Justice	Bachelor of Science	Corrections	4	5	4	2	C
		Forensic Investigation	33	15	4	1	C
		Law Enforcement	17	33	22	17	17
		Offender Rehabilitation	0	0	1	3	4
	Master of Science		8	5	7	15	12
Drama	Bachelor of Arts	Performance	5	2	3	2	1
		Production	1	2	3	3	2
Early Childhood Education	Master of Science in Education		5	12	10	14	19
Early Childhood Elementary Ed	Bach of Science in Education		72	79	74	65	105
Economics	Bachelor of Arts		1	1	3	7	2
Education	Educational Specialist	Collaborative Ed Elementary	1	0	0	0	C
		Collaborative Ed Secondary	1	0	0	0	C
		Library Media	4	3	4	6	3
		Physical Education	9	9	8	25	22
		Teacher Leader	14	3	17	20	16
Elementary Education	Master of Science in Education		14	19	9	41	36
	Certificate		0	2	0	0	1
Emer Preparedness Nursing Coor							
Emergency Management	Bachelor of Science		31	33	25	35	31
	Certificate		7	4	4	1	5
	Doctor of Science		8	3	0	0	7
	Master of Science		14	30	41	52	54
English	Bach of Science in Education	English Language Arts	0	0	0	8	13
	Bachelor of Arts		21	16	17	20	11
	Master of Arts		5	10	7	5	12
English - Education	Bach of Science in Education		0	1	0	0	C
		English Language Arts	5	12	24	0	C
English Language Arts	Master of Science in Education		7	8	6	7	8
Exercise Science/Wellness	Bachelor of Science		13	4	3	0	1
		Clinical	8	14	12	28	35
		Human Performance	22	25	36	30	30
Family and Consumer Sciences	Bach of Science in Education		3	2	5	5	2
	Bachelor of Science	Child Development	14	10	16	17	10
		Community Nutrition	1	2	1	1	C
		Dietetics	8	5	7	5	4
		Hospitality and Culinary Mgmt	5	1	4	0	4
		Human Sciences	8	1	8	8	3
		Merchandising	6	8	6	2	- 1
	Master of Science in Education		1	2	0	0	6
Finance	Bachelor of Science		39	24	37	33	25
		Spanish		0			25
Foreign Language	Bachelor of Arts	Spanish	3		3	2	
Forensic Investigation	Bachelor of Science	Criminal Investigations	0	19	31	32	40
		Forensic Laboratory/Technician	0	4	6	13	5
General Science	Master of Science in Education		2	0	2	3	1
Geographic Info Science & Tech	Master of Science		0	0	0	0	1
Geographic Information Systems	Certificate		1	0	0	0	C
	Master of Science		0	0	0	0	4
Geography	Bachelor of Science		12	14	9	13	3
		General	0	1	0	0	C

Main		Degrees Awarded	0047.0010	0010 0010	0010 0000	0000 000 1	0004 000
Major	Degree Rach of Science in Education	Concentration	2017-2018	2018-2019	2019-2020	2020-2021	2021-2022
Health & Physical Education	Bach of Science in Education		0			10	10
History	Bach of Science in Education	Space Ot dia	0	0	0	4	0
		Social Studies	0			20	16
	Bachelor of Arts		10	16	15	8	7
	Master of Arts		2	1	6	4	5
	Master of Science in Education		2	0	1	4	0
History - Education	Bach of Science in Education		14	6	7	0	0
		Social Studies	3	5	11	0	0
Industrial Leadership	Bachelor of Science		4	4	2	4	6
Instructional Leadership	Certificate		0	0	0	15	0
	Educational Specialist		4	9	23	18	3
	Master of Science in Education		46	38	44	9	27
Instructional Technology	Master of Science		6	14	8	11	9
Integrated Studies	Bachelor of Arts		76	81	103	101	105
	Master of Arts		0	0	1	6	6
Liberal Studies	Bachelor of Arts		1	1	2	1	1
	Master of Arts		4	4	6	5	0
Library Media	Master of Science in Education		5	9	3	4	2
Management	Bachelor of Science		50	36	45	45	50
		Entrepreneurship	2	1	7	7	8
		Human Resource Management	18	12	16	17	18
		Information Mgmt E-commerce	3	6	3	3	0
Manufacturing Systems Tech	Master of Science		1	3	6	5	3
Marketing	Bachelor of Science		43	43	39	50	55
Mathematics	Bach of Science in Education		0	0	0	5	3
	Bachelor of Science	Applied	3	1	0	1	0
		General	4	2	5	6	0
		Theoretical	1	1	1	0	0
		Traditional	3	2	2	1	4
	Master of Science		2	0	2	1	1
	Master of Science in Education		4	2	2	2	1
Mathematics - Education	Bach of Science in Education		14	4	5	0	0
Music	Bachelor of Arts	Education - Instrumental	22	16	21	24	31
		Education - Vocal	4	3	4	3	5
		General	3	12	10	5	9
	Master of Arts	Education - Instrumental	4	1	2	3	7
		Education - Vocal	2	1	0	0	0
		General	0	2	0	0	1
Nursing	Bachelor of Science in Nursing		291	292	288	313	295
	Doctor of Nursing Practice		0	0	16	13	16
		Adult Gero Acute Nurse Prac	0	0	0	0	10
		Family Nurse Practitioner	0	0	0	0	10
	Master of Science in Nursing	Adult Gero Acute Nurse Prac	0	0	14	0	0
		Family Nurse Practitioner	0	0	20	0	0
Nursing (MSN)	Master of Science in Nursing	Adult Gero Acute Nurse Prac	0	0	0	17	12
		Family Nurse Practitioner	0	0	0	24	25
Nursing Education/Educator	Certificate		1	7	0	1	1
Occupation Safety & HIth Mgmt	Bachelor of Science		15	31	16	25	21
Physical Education	Bach of Science in Education		20	12	5	0	0
nyoloar EuroalUll	Master of Science in Education		10	12	9	17	9
	Master OF Science III Education	Humon Defermente					
		Human Performance	6	4	3	5	9
D. March O. L. and		Nutrition	0	2	1	0	2
Political Science	Bachelor of Arts		19	9	21	23	12
Population Health	Master of Science in Nursing		2	11	10	8	14
		Emergency Management	0	2	2	0	2
		Nursing Education/Educator	0	5	9	9	12

	[Degrees Awarded					
Major	Degree	Concentration	2017-2018	2018-2019	2019-2020	2020-2021	2021-2022
Psychology	Bachelor of Science		28	27	33	33	36
	Master of Science		7	6	2	8	0
Public Administration	Master of Public Adm	Administrative Management	10	8	9	6	7
		Criminal Justice	1	4	1	1	3
		Education	1	1	0	3	0
		Emergency Management	6	4	3	3	5
		Political Science	3	4	1	0	0
Reading Specialist	Master of Science in Education		0	3	6	3	5
Recreation Leadership	Bachelor of Science		5	1	0	0	0
Respiratory Therapy	Bach of Scien in Resp Therapy		4	33	28	39	31
Social Studies	Master of Science in Education		0	4	1	3	5
Social Work	Bachelor of Social Work		52	47	58	47	44
Social Work (MSW)	Master of Social Work		0	13	23	31	37
Sociology	Bachelor of Arts		0	3	0	0	0
	Bachelor of Science		11	1	8	5	3
Spanish	Bach of Science in Education		0	1	0	0	0
Spec Ed Collaborative K-6/6-12	Bach of Science in Education		1	17	7	17	16
	Master of Science in Education		0	8	12	26	18
Sport Management	Master of Science		26	25	15	22	23
Sport Mgt and Rec Studies	Bachelor of Science	Recreation Leadership	1	10	3	8	5
		Sport Management	1	9	23	26	18
Systems & Software	Master of Science	General	7	5	1	6	3
		Info Security & Assurance	2	1	3	1	2
Teaching College Lit	Certificate		0	0	0	0	1
Visual Communication & Design	Master of Fine Arts		5	1	0	2	6
Grand Total			1,674	1,713	1,908	2,015	2,015

Degrees Awarded by College and Level Between July 1, 2021 and June 30, 2022					
	Undergraduate	Graduate	Doctoral	Grand Total	
College of Arts & Humanities	198	38		236	
College of Business & Industry	292	44		336	
College of Education & Professional Studies	195	213		408	
College of Health Professions & Wellness	425	110	36	571	
College of Science & Mathematics	113	23		136	
College of Social & Behavioral Sciences	192	129	7	328	
Grand Total	1,415	557	43	2,015	



University Finance

Merrill Hall



Small Business Development Center Center for

Center for Economic Development

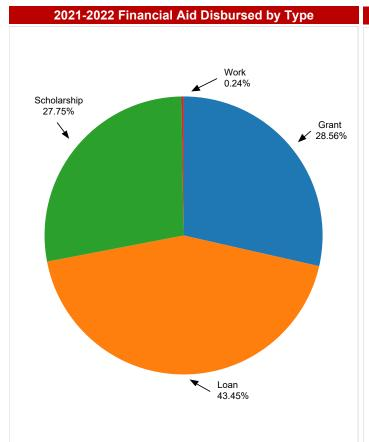
975 Pelham Road North



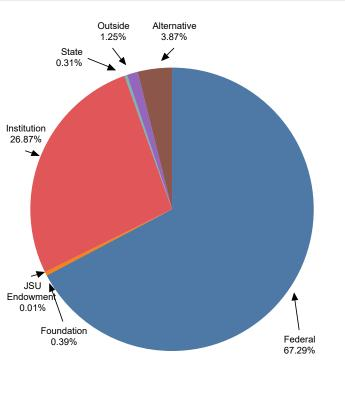
and the second second



2021-2022 Financial Aid Disbursed by Source & Type					
		Award Paid Amount	Percentage		
Grant	Federal	29,864,586	27.50%		
	State	252,147	0.23%		
	Institution	900,087	0.83%		
	Total	31,016,820	28.56%		
Loan	Federal	42,953,438	39.55%		
	Institution	30,000	0.03%		
	Alternative	4,205,544	3.87%		
	Total	47,188,982	43.45%		
Scholarship	State	81,700	0.08%		
	Foundation	428,646	0.39%		
	Institution	28,258,168	26.02%		
	Endowment	12,200	0.01%		
	Outside	1,361,432	1.25%		
	Total	30,142,146	27.75%		
Work Study	Federal	262,584	0.24%		
	Total	262,584	0.24%		
Grand Total		108,610,532	100.00%		



2021-2022 Financial Aid Disbursed by Source



	Res	sidence Halls and <i>i</i>	Apartments		
HousingerType		lousingsaingsubtypend	ler ^{Gender} loorp		quiremenesquirements
Residence Hall	Crow	Freshman Housing	Male	Community Bath	
	Curtiss	Freshman Housing	Female	Community Bath	
	Daugette		Male	Private Room/Community	Bath
	Dixon	Freshman Housing	Male	Community Bath	
	Fitzpatrick	Freshman Housing	Female	Community Bath	
	Logan	Freshman Housing	Coed	Private Bath	
	Patterson	Freshman Housing	Coed	Private Bath	Upperclassmen
	Sparkman One Person Suite		Coed	Private Bath	
	Sparkman Two Person Suite		Coed	Private Bath	Upperclassmen
Apartment	Campus Inn	One Bedroom			32+ Hours
		Efficiency			32+ Hours
	College	One Bedroom			32+ Hours
	Colonial Arms	One Bedroom			32+ Hours
		Two Bedroom			32+ Hours
	Jax	One or Two Bedroom			32+ Hours
	Meehan Hall Concourse Unit	Four Bedroom			32+ Hours
	Meehan Hall Efficiency	Efficiency			32+ Hours
	Meehan Hall Pod Unit (A,B,C Room	ns) Four Bedroom			32+ Hours
	Meehan Hall Pod Unit (D Rooms)	Four Bedroom			32+ Hours
	Mountain Street/Goodlett Avenue	Master Bedroom			32+ Hours
		Regular Bedroom			32+ Hours
	Pannell	Efficiency			32+ Hours
	Penn House	One Bedroom			32+ Hours
Specialty Housing	International House		Coed	Community Bath	Separate Application
	Kappa Sigma Fraternity		Male	Community Bath	Upperclassmen
	Leadership House for Women		Female	Community Bath	24+ Hours, 2.5 GPA
	Long Leaf Lodge*	Double Occupancy	Coed	Private Bath	Upperclassmen 32+ Hou
	Pi Kappa Phi Fraternity		Male	Community Bath	Upperclassmen
	The Pointe@JSU	Four Bedroom			32+ Hours
		Two Bedroom			32+ Hours
	University Inn**	Double Occupancy	Coed	Private Bath	Upperclassmen 32+ Hou

*Additional housing agreement for Fall 2022 only. **Additional housing agreement for Fall 2022/Spring 2023. Source: University Housing Operations - as of Fall 2022 Census Date of September 14, 2022

Student Housing Occupancy by Year					
	2018	2019	2020	2021	2022
% Occupied	88	94	90	97	99
Beds Available	2,054	2,431	2,373	2,558	2,627
Beds Occupied	1,814	2,291	2,128	2,482	2,608

Source: University Housing Operations - as of Fall 2022 Census Date of September 14, 2022

JACKSONVILLE STATE UNIVERSITY (A Component Unit of the State of Alabama) STATEMENT OF REVENUES, EXPENSES AND CHANGES IN NET POSITION FOR THE YEAR ENDED SEPTEMBER 30, 2021

	2021
OPERATING REVENUES	
Tuition and fees, net of scholarship allowance of \$37,939,782	\$ 51,510,319
Federal COVID-19 grants	15,618,970
Other Federal grants and contracts	2,212,116
State and local grants and contracts	4,318,471
Nongovernmental grants and contracts	2,083,934
Sales and services of educational departments	323,718
Athletic income	3,466,465
Other operating revenues	1,810,152
Auxiliary enterprises:	
Residential life	12,542,588
Sales and service	7,653,800
Total operating revenues	101,540,533
OPERATING EXPENSES	
Instruction	51,281,692
Public service	1,928,889
Academic support	8,420,148
Student services, including athletics	17,971,194
Grants to students	11,558,940
Research	318,335
Operation and maintenance	19,630,159
Institutional support	22,587,811
Scholarships and financial aid	9,876,110
Depreciation	8,545,003
Auxiliary enterprises	12,377,828
Total operating expenses	164,496,109
Operating loss	(62,955,576)

JACKSONVILLE STATE UNIVERSITY (A Component Unit of the State of Alabama) STATEMENT OF REVENUES, EXPENSES AND CHANGES IN NET POSITION – CONTINUED FOR THE YEAR ENDED SEPTEMBER 30, 2021

	 2021
NONOPERATING REVENUES (EXPENSES)	
State appropriations	\$ 46,652,769
Federal grants	17,222,004
Investment income	1,078,836
Gain on disposal of capital assets	19,009
Rental of facilities	239,929
Interest on debt	(3,659,542)
Net nonoperating revenues (expenses)	 61,553,005
Decrease in net position	(1,402,571)
NET POSITION AT BEGINNING OF YEAR, AS PREVIOUSLY STATED	66,574,567
Prior period adjustments	 3,648,039
NET POSITION AT BEGINNING OF YEAR, AS RESTATED	 70,222,606
NET POSITION AT END OF YEAR	\$ 68,820,035